

Horse Registration Application Form

Please refer to your respective State for conditions, requirements and pricing for horse registration.



Registration Category (Please indicate)

FULL Horse Registration	BASE Horse Registration
All Owners of a Horse with a Full Registration must hold a	Owner must be an EA member (Any category).
current EA Competitor or Support membership	Horse may enter Participation events ONLY.
Horse Drawings required for Full Horse Registration only	Not Eligible to hold a Competition Licence –

HAS THIS HORSE BEEN IMPORTED INTO AUSTRALIA? YES / NO.

If yes, please attached copies of FEI Passport and overseas performance record as issued by the relevant National Federation.

<u>Horse Name</u> (required fields) You Must supply 5 names if your horse is not Breed registered- is so please forward proof of Registration (See page 3 before completing) NB – Maximum of 28 Characters ONLY including spaces.

1 st														
2 nd														
3 rd														
4 th														
5 th														

Primary Owners Declaration on behalf of all owners

<u>I/We</u> hereby make application to register a horse and certify that the particulars supplied on the front and back of this form (Page 1 and 2) are true and correct in every respect. I/We certify that this horse has not been registered with EA before. I/We certify that <u>I am/we</u> are the recognised owners of the said horse. I/We understand EA Horse Registration is not legal proof of Ownership but is for the purpose of Registration/Identification to compete. <u>I/We</u> understand that if any incorrect information is furnished on this application, the Branch may cancel the registration, may take disciplinary action against the applicant/s and may also disqualify the horse.

PRIMARY Owner Details (required fields) Owner must be a current member

Name	EA Number
Email	Category
Address (if	
Changed)	

Additional Owner Details (optional fields) NB All Owners must be current EA members

EA Number	Name &	
	Signature	
EA Number	Name &	
	Signature	
EA Number	Name &	
	Signature	

I/We (Parent/guardian if owner under 18 yrs) undertake to accept all the responsibilities of ownership of the horse identified above. Signature of Primary Owner:

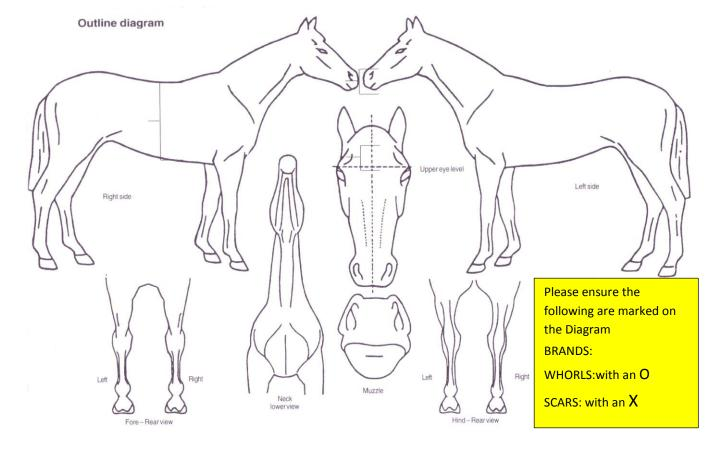
Name of Parent/Guardian:

<u>Payment</u> (please refer to your state's specific schedule of fees for the appropriate fee)

<u>Credit Card</u> payments are <u>not</u> accepted by the Tasmanian Office – Please call/email the office for Bank Details.

Full /Base Registration:	Competition Licence/s: For <u>I</u> Circle Licences required: Dressage	Total Fee:							
\$	\$			<u>\$</u>					
Payment Method: Please	e Indicate	Direct Deposit	Cheque		Money Order				
	Membership and Horse registration Applications can be completed and paid online - http://www.tas.equestrian.org.au/members Please read pages 3 -5 before completing the Horse Registration Application.								
	See Schedule of Fees http://www.tas.eguestrian.org.au_under Membership on the menu bar.								

EA Horse Name: (Office use Only)							EA Horse #:(Office use only) Date: (OUO)				
Primary Owno			Prir								
Horse Details	(required fields)			White	e Marki	ngs - (see page 4 below bef	ore comp	leting)		
Colour			He	ad							
Sex	Sex						ighest WHITE marks ck or Pastern (½,¼)		(Full, ¾, ½, ¼ etc) or onet or Heel		
Breed/Type			Fore side)								
Foal Date		Off Fore (Right side)									
Hemisphere Born	Southern or Northern			Near Hind							
Age				Off	Hind						
Height	hh	<u>or</u>		<u>cm</u>	Whor	IS	lease Mark on Diagra B – all horses have Who		with a 0		
	(Use Barcode label he	ere if a	vailable)		Scars	5 <u>Pl</u>	Please Mark on Diagram below with an X				
Microchip			Othe Mark		-						
Other Info		Brand		Please Mark on Diagram below							
Breeder Name					Sire						
Registered Name					Dam	ı					
Breed Reg#					Sire of	f Dam					



Received	Cleared	Processed	Posted

INFORMATION ON REGISTERING A HORSE WITH EQUESTRIAN AUSTRALIA

Equestrian Australia State Branch Web Sites – for state fees, contact details and other membership and horse registration information

NSW PO Box 7077 Wetherill Park DC NSW 2164 WEBSITE: www.nsw.equestrian.org.au NT PO Box 1358 Coorparoo DC Old WEBSITE: www.nt.equestrian.org.au QLD PO Box 1358 Coorparoo DC Qld WEBSITE: www.gld.equestrian.org.au SA PO Box 1177 Marleston SA, 5033 WEBSITE: www.sa.equestrian.org.au Tas PO Box 277 Brighton TAS, 7030 WEBSITE: www.tas.equestrian.org.au Email - office@equestriantas.com 0362 685261 BH 9am - 12noon Monday - Thursday Tas Vic PO Box 616 Werribee VIC, 3030 WEBSITE: www.vic.equestrian.org.au WA 303 Cathedral Ave Brigadoon WA 6063 WEBSITE: www.wa.equestrian.org.au

Registering a Horse

- Horses and Ponies must be registered with EA to enter Official Events and Competitions. Registration is a means of identification, to establish ownership for competition purposes and if need be, proof of identification. Horses and ponies do not need to be registered with EA to take part in Training Competitions or Associate Competitions or to participate in training days at a Local Event where the training class at the Local Event provides no prize money, voucher or reward of any kind other than receipt of a ribbon or rosette.
- 2. Application papers must include owner/s EA member number, the full name, address and signature of the owner, or owners. The description of the horse and diagram must be accurately recorded. If the name of the horse is ever changed or any pertinent changes are made the Person Responsible must return the identification papers to EA for updating.
- 3. A horse may be branded (optional for states other than WA) after 1 July 2008)
- 4. **All** Horses must be micro chipped (Compulsory from 1st July 2008) according to the Australian Standard AS 5018/5019, before it can be registered. If the horse is micro chipped members must affix a microchip bar code sticker (issued at time of implant) before EA can accept the registration. Animal registry certificates with microchip details MAY be accepted. Otherwise, a registered veterinarian must complete the microchip verification on the application form.
- 5. The Person Responsible for a horse at an Event is responsible for the accuracy of identification papers and keeping accurate results records for each Sport. Papers must be available for inspection when required by an Official of EA or the OC
- 6. Owners must advise EA at the time of registration if the horse has been imported into Australia. Foreign-owned Horses or imported Horses will be graded/classified at the discretion of the Sport/s concerned.

Article 138 – Names of Horses

- Horses registered with EA are registered for life. A horse can only be registered once with EA, but may upgrade from Base
 to Life registration where appropriate. Members attempting to do a new registration of a horse that is already registered
 may be subject to penalty. See EA Disciplinary By-Laws.
- In principle, the first registered name of a horse registered with EA will remain on permanent record.
- Equestrian Australia General Regulations 21
 - When applying for the initial registration of a horse or pony with EA at least five names ranked in preference must be given.
 - Horses cannot be registered as trade names i.e. Versace, Calvin Klein or Nescafe. This is an FEI rule.
 - Horse names may not to exceed 28 characters including spaces.
 - There are certain horse names which may never be reused even if the horse is retired or deceased. These
 names have been given exclusive rights if the horse has made significant achievements usually relating to the
 Olympic or World Equestrian Games e.g. Peppermint Grove, Kibah Tic Toc.
 - Prefix initials (e.g. "CH") are not permitted. (Example: "November Rain" cannot be "CH November Rain".)
 - Punctuation marks (e.g. full stops, commas, etc.) and special characters (e.g. [asterisk] *, [ampersand] &, etc.) must not be used in names. (Example: "Mr Burns" cannot be "Mr. [full stop] Burns".)
- Horses that have been registered with another recognized breed society may be EA registered using that name. Where the name exists already, a trailing number may be added. This rule also applies to horses being imported into Australia.
- If the owner applies for a name change or a change to the commercial prefix/suffix, the horse horse's registration papers and Identification Document must retain the old name or prefix/suffix for the next 12 months as follows: new name and/or new prefix/suffix ex previous name/prefix/ suffix.
- A horse/pony name including a prefix or suffix may be registered with EA provided it complies with one of the following conditions:
 - A commercial prefix/suffix may be added to the name, and must be entered in the passport and registration papers. However, at Regional and Olympic Games under the patronage of the IOC, such prefix/suffix cannot appear in a program and cannot be used in any other way.

- A Breeder/Stud prefix or suffix shall be given to a horse or pony bred by breeders and studs who are a member
 of EA or a recognised Breed Society. Breeders/Studs can register a prefix/suffix with EA for this purpose on
 application and the payment of a fee.
- EA reserves the right to refuse to register any horse under any particular name.

Article 139 - Owners and Lessees

- All individual owners, including part-owners and syndicates, must be a current member to the respective EA State Branch. Commercial Group affiliates may register a horse under a business name but forfeit the rights of an individual member. EA Clubs and Sport Affiliates are not eligible to register or be part-owners of a horse. The Primary Owner is the owner who is to receive any information relating to the horse, i.e. its registration papers, competition licence etc. Usually the rider or the owner with the largest ownership share is the primary owner.
- EA accepts registrations on the understanding that the Person or Body making the registration is the bona fide owner, part-owner or lessee of the horse. EA will accept no responsibility on cases of disputed ownership, which must be settled by the parties concerned.
- EA will keep a register of the owners of horses including multiple ownerships. Changes of owners and records of leasing agreements must be entered in the identification papers by EA.
- Owners of horses sold or leased must return the identification papers immediately to EA with the name and address of the Purchaser or Lessee. The new owners will pay the change of ownership fee.
- Leasing of horses is permitted under the following conditions.
- The form and duration of the lease agreement is a matter for the parties concerned; it does not require the approval of EA.
- The member to whom the horse is leased is regarded in all respects by EA as the bona fide owner and shall have the same rights and duties.
- When a horse is leased this will not be regarded as a change of ownership for the purposes of competition.
- If a leasing agreement is cancelled during the period of lease or is renewed, EA must receive written confirmation from the parties of the lease.

Foal Date & Age (Years)

If you only provide the year foaled, the horse's birthday as used in the Southern Hemisphere which is the 1st August will be used.

Height

Height is an estimated height at the date of registration. If the horse is officially measured, this will be the horse's official height for competition purposes.

Article 114 - Horse Identification

- 1. All Horses registered with EA must have a microchip meeting Australian Standard AS 5018/5019 inserted.
- 2. All Horses entering in Official Competitive classified activities/events/competitions must hold EA Full Horse Registration and licensed to compete as determined by the respective state.

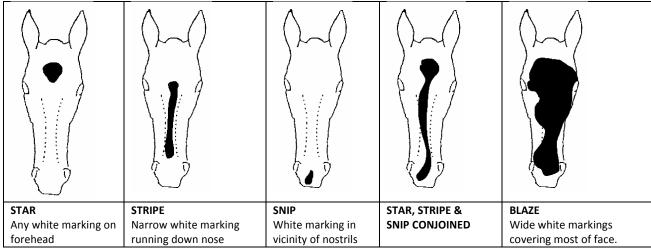
Members shall affix a microchip barcode sticker (issued at time of implant) Animal registry certificates with microchip details MAY be accepted. Otherwise, a registered veterinarian must complete the microchip verification on the application form.

Record of the microchip will be included on the certificate of registration and EA National Database.

Markings

White markings, whorls and scars are the only markings to be recorded on EFA registration certificates (plus brands/microchip details). Black markings i.e. the black legs of a bay horse do not count as identifying markings.

White Head Markings: Here are some common examples and how you would describe them.



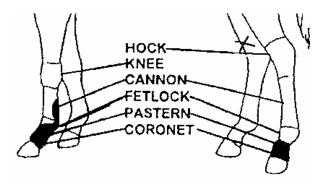
White Leg Markings

limited spaces available in the database fields, abbreviations sometimes need to be used. Refer to the below guide as to standard practice.

NEAR FORE = NF OFF FORE = OF NEAR HIND = NH OFF HIND = OH
CORONET = C/NET PASTERN = P/TERN FETLOCK = F/LOCK CANNON = C/NON

KNEE = KNEE HOCK = HOCK CONJOINED = CONJ

White leg markings must be shown as they appear when viewed from both sides of the horse. If a white marking extends right around the leg so as to be visible from both sides it must be drawn on both near side and off side diagrams.



Here is an example of how you would describe the white markings and a scar on the diagram at the left.

NEARFORE: White to fetlock, extending higher behind to cannon

NEAR HIND White to pastern

OFF HIND: Scar above hock on inside of leg

Markings (cont.)

Other Markings - Scars

The position of scars, accidental or otherwise **MUST be marked** on the diagrams using an 'x'.

Other Markings - Whorls

The position of whorls MUST be marked on the diagrams using an 'o'.

Pinto, Paint & Appaloosa Horses.-Members who submit an application to register a horse with excessive markings i.e. pinto, paint or appaloosa, must include 3 clear photographs (by two sets) with the application taken of the front of the horse (showing its head and front leg markings) and from the near side and off side. EFA Office staff will then staple one set of photos to the registration certificate and one set to the original application. An EFA stamp will be placed on the back of the photos that are stapled to the registration certificate to ensure that they are never altered.

Brands

Note: All new Registrations from July 1 2008 must have a microchip implant before it can be accepted.

Branding (OPTIONAL except in WA)) can either be freeze brand or hot brand and need only be on one side of the horse. It does not matter what the brand is. Brands are drawn onto the diagrams of the registration certificate as well as recorded in words. Some common description of brands use the words:

Conjoined = when two characters are touching -


Over = when one character sits over the other

Script = used to describe a cursive or fancy letter

Lazy = when a letter or number is on its side

Running = used to describe a character that's slightly on its side (like italic text)

Here are some examples of brands and how you would describe them in words.



Please draw all brands, white markings, whorls and scars in pen onto the diagram on the Application form.